
## Have You Seen My MONSTER?

### **ACTIVITY KIT**



9781406359435 • £11.99 • Hardback



In Steve Light's search-and-find book, the county fair is filled with shapes — and somewhere among them a monster is waiting to be found.

A little girl wanders through a county fair, searching for her monster friend. Can you spot the friendly monster as well as twenty shapes – squares, triangles, trapezoids, kites and more – hidden among iconic fair attractions from the fun house to the Ferris wheel. Maybe the monster is judging the pies? Or perhaps he's at the monster truck rally?

#### HOST AN EVENT

Invite your young readers to a *Have*You Seen My Monster? event. After
reading the book together, engage little
ones with fun activities, including a
colouring sheet and a maze. Then send
them off on a hunt to locate all of the
shapes . . . and the monster!

WALKER & BOOKS

## Have You Seen My MONSTER?

### JOIN THE HUNT!

DATE: \_\_\_\_\_

TIME: \_\_\_\_\_

LOCATION: \_\_\_\_\_



Illustration copyright © 2015 by Steve Light

### Have You Seen My MONSTER?

### JOIN THE HUNT!

DATE: \_\_\_\_\_

TIME: \_\_\_\_\_

LOCATION: \_\_\_\_\_




Illustration copyright © 2015 by Steve Light


### Have You Seen My MONSTER?

### JOIN THE HUNT!

DATE: \_\_\_\_\_

TIME: \_\_\_\_\_

LOCATION: \_\_\_\_\_



### Have You Seen My MONSTER?

### **JOIN THE HUNT!**

DATE:

TIME: \_\_\_\_\_

LOCATION: \_\_\_\_\_






Illustration copyright © 2015 by Steve Light

# Have You Seen My MONSTER? COLOURING SHEET




## Have You Seen My MONSTER? MAZE

Help the little girl find her monster friend at the county fair! Draw a route from the start to the finish.



# Have You Seen My MONSTER? MAZE SOLUTION

Help the little girl find her monster friend at the county fair! Draw a route from the start to the finish.



## Have You Seen My MONSTER? HUNT

#### MATERIALS:

Shapes (included on next page) Pencils Small prizes

#### TO PREPARE:

Print a hunt checklist for each participant.

Print the attached pages of shapes and cut them out along the dotted lines.

Print this page and cut out the monster along the dotted line.

Designate a room or space for the hunt and hide the shapes. Save a tricky spot for the monster!

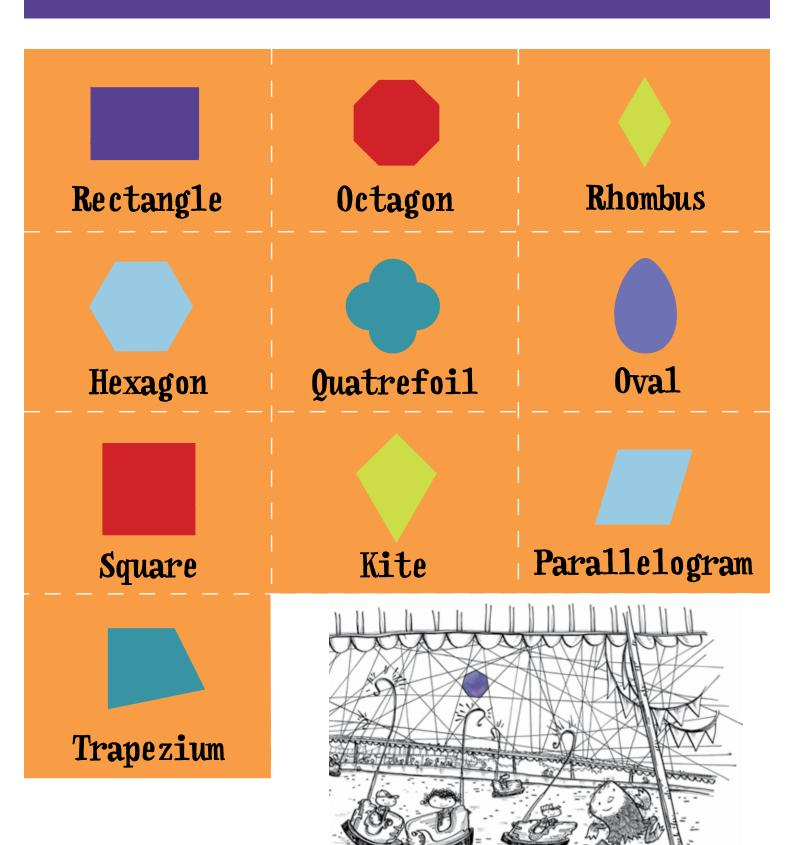
Gather a container of pencils.

#### TO PLAY:

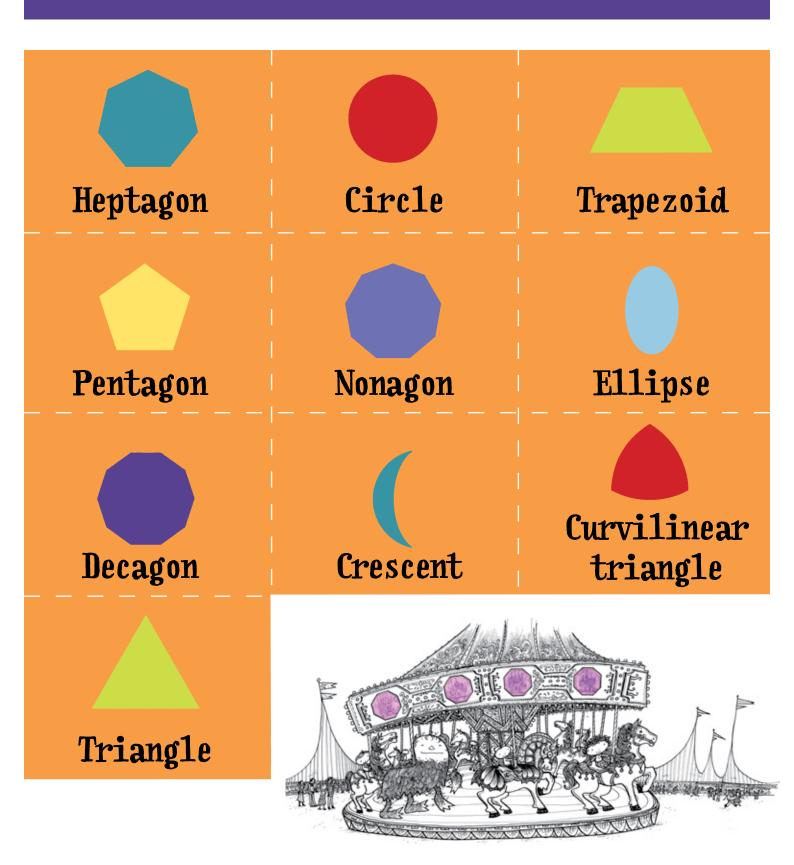
Give each participant a hunt checklist and a pencil. Instruct the children to search for the shapes that are hidden around the room and check off each shape when they find it on their list. Bonus points if they spot the monster!



# Have You Seen My MONSTER? HUNT SHAPES



# Have You Seen My MONSTER? HUNT SHAPES



## Have You Seen My MONSTER? HUNT CHECKLIST

Look for pictures of these shapes hidden around the room. Once you find each shape, check it off on the list!



